
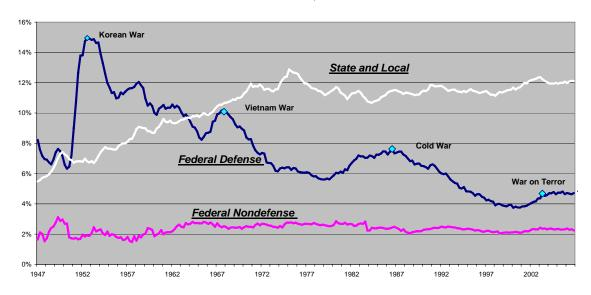
## Graphs

Chapter 18
Updated Feb 2009



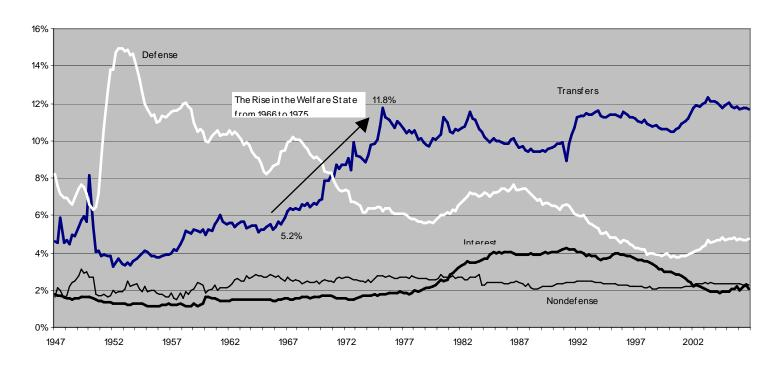
3/12/2009 Leamer: Macroeconomic Patterns and Stories

#### **Government Purchases, Per Cent of GDP**



## Figure 18.2 Federal Spending Share of GDP

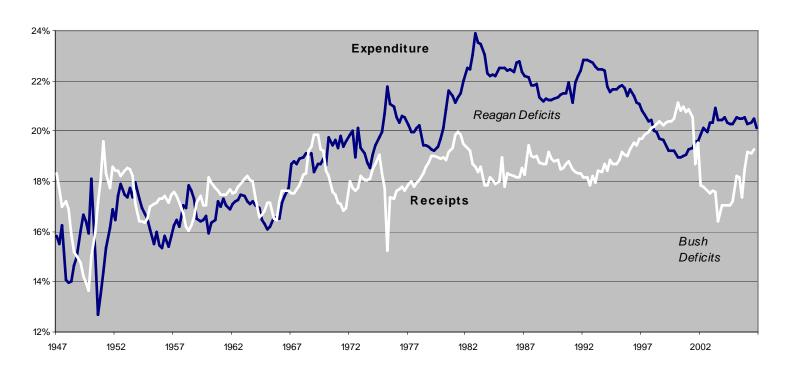
#### Federal Spending Share of GDP



3/12/2009 Leamer: Macroeconomic Patterns and Stories

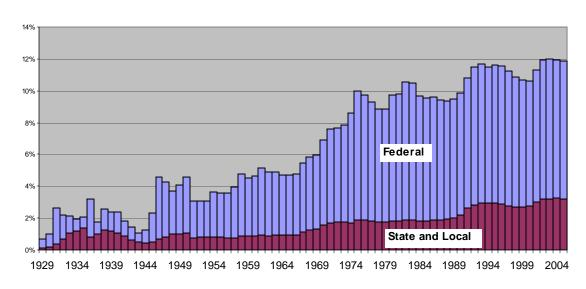
# Figure 18.3 Federal Receipts and Expenditures

#### Federal Receipts and Spending Share of GDP

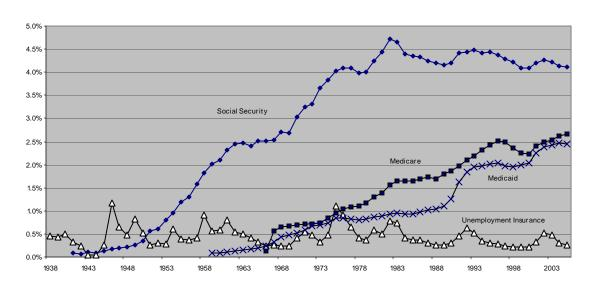


3/12/2009 Leamer: Macroeconomic Patterns and Stories

#### Transfers by State and Local, and by the Federal Government, Share of GDP



Major Transfer Programs, Share of GDP



Federal, and State and Local Government Share of GDP

